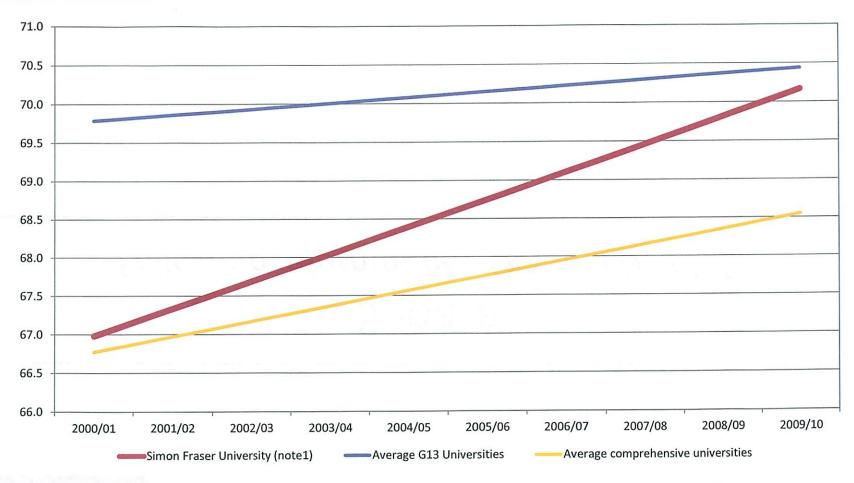


Senate

Follow up information: October 9, 2012



Academic-related expenses as a % of operating expenses

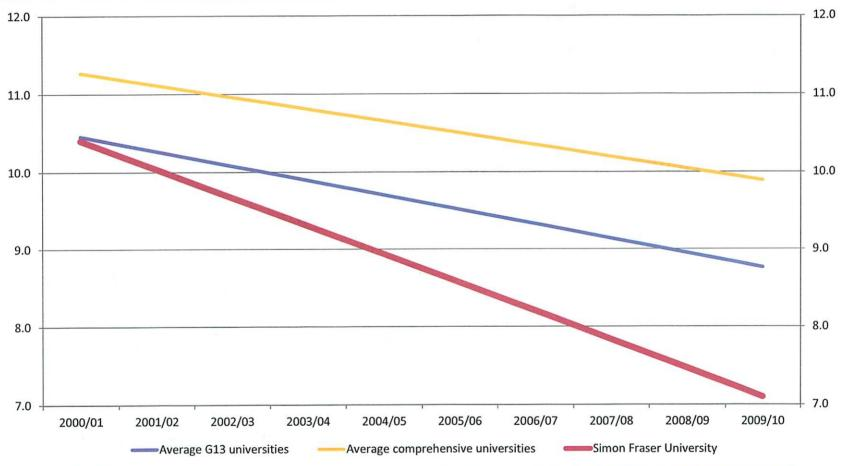


Data source: CAUBO data has been used to chart the trend-line of Academic-related operating expenses as a percentage of total operating expenses. The Academic category has been aggregated reflecting CAUBO's functional categories of:

- •Instruction and Non-Sponsored Research
- •Non-credit Instruction
- •Student Services (including Scholarships, Bursaries and Awards)



Administrative & General expenses as a % of operating expenses



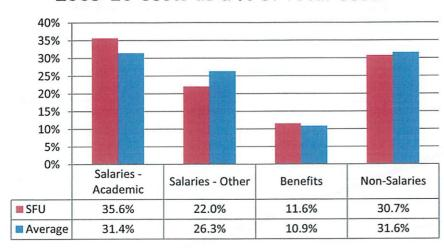
Data source: CAUBO data has been used to chart the trend-line of Administrative & General-related operating expenses as a percentage of total operating expenses. This functional category is defined by CAUBO and represents SFU costs included in the following portfolios:

- •President's Office
- VP Legal
- •VP Finance & Administration, excluding IT Services and Facilities.
- •VP Advancement & Alumni Engagement
- University-wide expenses

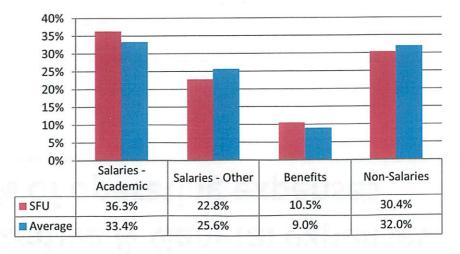


Expenses as a % Total

2009-10 Costs as a % of Total Costs



2000-01 Costs as a % of Total Costs



Data source: CAUBO data has been used to chart the operating, specific purpose and research expenses as a percentage of total expenses in those funds.